## LIMITED PROCEDURES ENGAGEMENT

# Upper Moreland Township School District Montgomery County, Pennsylvania

April 2017



Commonwealth of Pennsylvania Department of the Auditor General

Eugene A. DePasquale • Auditor General



Commonwealth of Pennsylvania Department of the Auditor General Harrisburg, PA 17120-0018 Facebook: Pennsylvania Auditor General Twitter: @PAAuditorGen www.PaAuditor.gov

EUGENE A. DEPASQUALE AUDITOR GENERAL

Dr. Robert J. Milrod, Superintendent Upper Moreland Township School District 2900 Terwood Road Willow Grove, Pennsylvania 19090 Ms. Lisa Berlin, Board President Upper Moreland Township School District 2900 Terwood Road Willow Grove, Pennsylvania 19090

Dear Dr. Milrod and Ms. Berlin:

We conducted a Limited Procedures Engagement (LPE) of the Upper Moreland Township School District (District) to determine its compliance with certain relevant state laws, regulations, policies, and administrative procedures (relevant requirements). The LPE covers the period July 1, 2012, through June 30, 2016, except for any areas of compliance that may have required an alternative to this period. The engagement was conducted pursuant to authority derived from Article VIII, Section 10 of the Constitution of the Commonwealth of Pennsylvania and The Fiscal Code (72 P.S. §§ 402 and 403), but was not conducted in accordance with *Government Auditing Standards* issued by the Comptroller General of the United States.

As we conducted our LPE procedures, we sought to determine answers to the following questions, which serve as our LPE objectives:

- Did the District have documented board policies and administrative procedures related to the following?
  - Internal controls
  - Budgeting practices
  - The Right-to-Know Law
  - The Sunshine Act
- Were the policies and procedures adequate and appropriate, and have they been properly implemented?
- Did the District comply with the relevant requirements in the Right-to-Know Law and the Sunshine Act?
- Did the District take appropriate corrective action to address the finding made in our prior audit?

Dr. Robert J. Milrod Ms. Lisa Berlin Page 2

Our engagement found that the District properly implemented policies and procedures for the areas mentioned above and complied, in all significant respects, with relevant requirements.

We appreciate the District's cooperation during the conduct of the engagement.

Sincerely,

Eugent. O-Pasper

Eugene A. DePasquale Auditor General

April 18, 2017

cc: UPPER MORELAND TOWNSHIP SCHOOL DISTRICT Board of School Directors

## **Background Information**

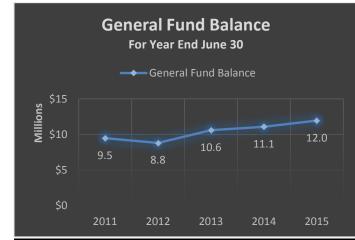
School Characteristics					
2015-16 School Year <sup>A</sup>					
County Montgomery					
<b>Total Square Miles</b>	7.5				
<b>Resident Population</b> <sup>B</sup>	24,015				
Number of School 4					
Total Teachers 232					
Total Full or Part- Time Support Staff	245				
Total Administrators	33				
Total Enrollment for Most Recent School Year	3,092				
Intermediate Unit Number	23				
District Vo-Tech School	Eastern Center for Arts and Technology				
<ul> <li>A - Source: Information provided by the District administration and is unaudited.</li> <li>B - Source: United States Census</li> </ul>					

#### **Mission Statement**<sup>A</sup>

The Upper Moreland Township School District, in partnership with the community, will provide all students with educational opportunities to develop knowledge, skills and behaviors necessary for excellence and success as critical thinkers, as caring and confident individuals, and as contributing members of society.

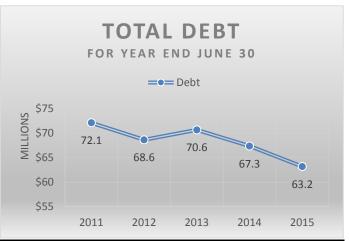
## **Financial Information**

The following pages contain financial information about the District obtained from annual financial data reported to the Pennsylvania Department of Education (PDE) and available on PDE's public website. This information was not audited and is presented for **informational purposes only**.



http://www.census.gov/2010census.

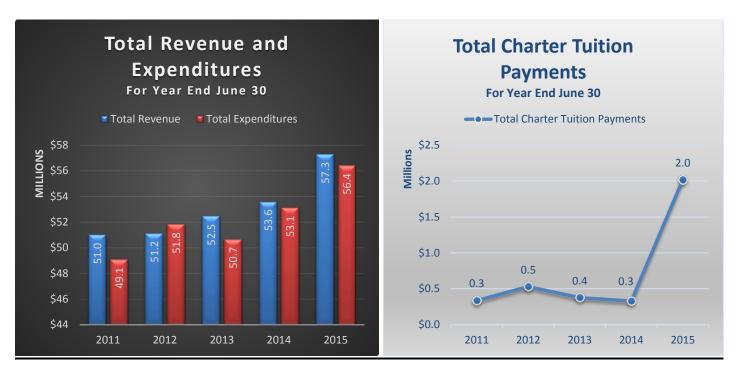
**Note:** General Fund Balance is comprised of the District's Committed, Assigned and Unassigned Fund Balances.

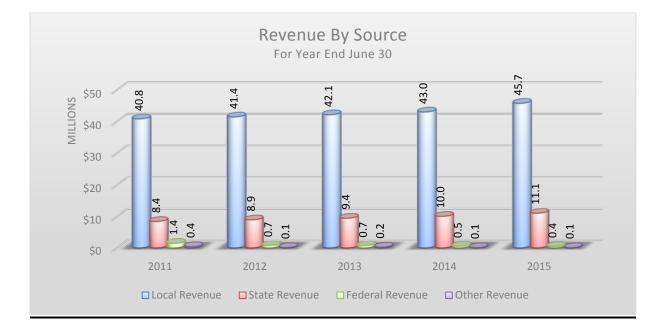


**Note:** Total Debt is comprised of Short-Term Borrowing, General Obligation Bonds, Authority Building Obligations, Other Long-Term Debt, Other Post-Employment Benefits and Compensated Absences.

#### Upper Moreland Township School District Limited Procedures Engagement

## **Financial Information Continued**





4

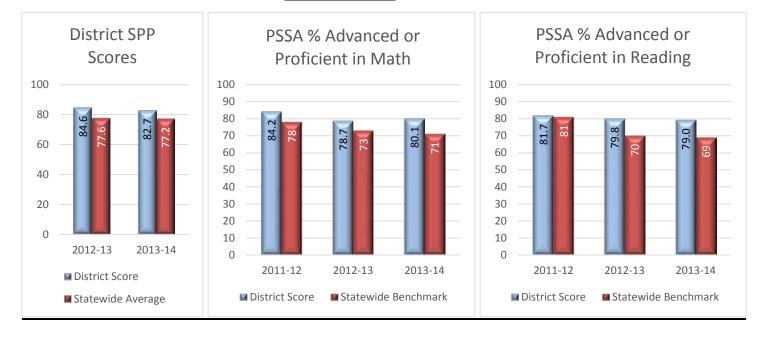
## **Academic Information**

The following table and charts consist of School Performance Profile (SPP) scores and Pennsylvania System of School Assessment (PSSA) results for the entire District obtained from PDE's data files.<sup>1</sup> These scores are presented in the District's audit report for **informational purposes only**, and they were not audited by our Department.

SPP benchmarks represent the statewide average of all district school buildings in the Commonwealth.<sup>2</sup> PSSA benchmarks and goals are determined by PDE each school year and apply to all public school entities.<sup>3</sup> District SPP and PSSA scores were calculated using an average of all of the individual school buildings within the District. Scores below SPP statewide averages and PSSA benchmarks/goals are presented in red.

	Districtwide	SPP	and	<b>PSSA</b>	Scores
--	--------------	-----	-----	-------------	--------

	SPP Scores		PSSA % Advanced or Proficient in Math			PSSA % Advanced or Proficient in Reading		
District	2012-	2013-	2011-	2012-	2013-	2011-	2012-	2013-
	13	14	12	13	14	12	13	14
Statewide Benchmark	77.6	77.2	78	<i>73</i>	71	81	<i>70</i>	<i>69</i>
Upper Moreland Township SD	84.6	82.7	84.2	<b>78.7</b>	80.1	81.7	<b>79.8</b>	<b>79.0</b>
SPP Grade <sup>4</sup>	В	В						



<sup>&</sup>lt;sup>1</sup> PDE is the sole source of academic data presented in this report. All academic data was obtained from PDE's publically available website.

<sup>&</sup>lt;sup>2</sup> Statewide averages for SPP scores were calculated based on all district school buildings throughout the Commonwealth, excluding charter and cyber charter schools.

<sup>&</sup>lt;sup>3</sup> PSSA benchmarks apply to all district school buildings, charters, and cyber charters. In the 2011-12 school year, the state benchmarks reflect the Adequate Yearly Progress targets established under No Child Left Behind. In the 2012-13 and 2013-14 school years, the state benchmarks reflect the statewide goals based on annual measurable objectives established by PDE.

<sup>&</sup>lt;sup>4</sup> The following letter grades are based on a 0-100 point system: A (90-100), B (80-89), C (70-79), D (60-69), F (59 or below).

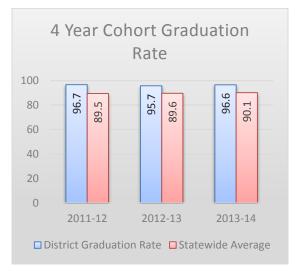
## Individual School Building SPP and PSSA Scores

The following table consists of SPP scores and PSSA results for each of the District's school buildings. Any blanks in PSSA data means that PDE did not publish a score for that school for that particular year.<sup>5</sup>

	SPP Scores		PSSA % Advanced or Proficient in Math			PSSA % Advanced or Proficient in Reading		
School Name	2012- 13	2013- 14	2011- 12	2012- 13	2013- 14	2011- 12	2012- 13	2013- 14
Statewide Benchmark	77.6	77.2	78	73	71	81	70	69
Upper Moreland High School	85.1	80.7	75.2	<b>68.0</b>	73.6	<b>79.8</b>	82.1	83.9
Upper Moreland Intermediate School	89.9	81.2	87.3	82.7	80.2	81.3	77.4	73.9
Upper Moreland Middle School	76.7	83.0	90.1	85.6	84.8	83.9	79.9	81.9
Upper Moreland Primary School	86.7	85.8			81.9			76.3

## **<u>4 Year Cohort Graduation Rates</u>**

The cohort graduation rates are a calculation of the percentage of students who have graduated with a regular high school diploma within a designated number of years since the student first entered high school. The rate is determined for a cohort of students who have all entered high school for the first time during the same school year.<sup>6</sup>



<sup>&</sup>lt;sup>5</sup> PDE's data does not provide any further information regarding the reason a score was not published. <sup>6</sup> <u>http://www.education.pa.gov/Data-and-Statistics/Pages/Cohort-Graduation-Rate-.aspx.</u>

## **Status of Prior Audit Findings and Observations**

Our prior audit of the District, released on November 25, 2013, resulted in one finding as shown below. As part of our current engagement, we determined the status of corrective action taken by the District to implement our prior audit recommendations. We reviewed the District's written response provided to PDE, interviewed District personnel, and performed audit procedures as detailed in each status section below.

Prior Finding:	The District Lacks Sufficient Internal Controls Over Its Student Record Data					
Prior Finding Summary:	Our prior audit found that the District needed to make improvements to the internal controls over its student record data in order to ensure that student data was accurate, complete, and valid.					
Prior Recommendations:	We recommended that the District should:					
	1. Establish internal controls that include reconciliations of the data that is uploaded into PDE's Pennsylvania Information Management System (PIMS) with the information in the District's Student Information System.					
	2. Request additional training from PDE to ensure that the personnel tasked with PIMS reporting thoroughly understand PDE's guidelines and instructions.					
	3. Perform an internal review of membership reports and summaries prior to submission of final reports to PDE.					
	4. Compare placement letters for foster students with District reports to ensure that student membership is properly classified.					
<u>Current Status:</u>	Our current engagement found that the District implemented all of our prior recommendations. The District established internal controls that included reconciliations of the data that is uploaded into PDE's PIMS system. The District also facilitated additional training from PDE to ensure that personnel understood the PIMS reporting process. The District performed an internal review of membership reports and summaries prior to submission of final reports to PDE. Finally, the District now compares the placement letters for foster students with the District's reports to ensure that student membership is properly classified.					

#### Auditor General Performance Audit Report Released on November 25, 2013

## **Distribution List**

This letter was initially distributed to the Superintendent of the District, the Board of School Directors, and the following stakeholders:

## The Honorable Tom W. Wolf

Governor Commonwealth of Pennsylvania Harrisburg, PA 17120

## The Honorable Pedro A. Rivera

Secretary of Education 1010 Harristown Building #2 333 Market Street Harrisburg, PA 17126

## The Honorable Joe Torsella

State Treasurer Room 129 - Finance Building Harrisburg, PA 17120

## Mrs. Danielle Mariano

Director Bureau of Budget and Fiscal Management Pennsylvania Department of Education 4th Floor, 333 Market Street Harrisburg, PA 17126

## Dr. David Wazeter

Research Manager Pennsylvania State Education Association 400 North Third Street - Box 1724 Harrisburg, PA 17105

## Mr. Nathan Mains

Executive Director Pennsylvania School Boards Association 400 Bent Creek Boulevard Mechanicsburg, PA 17050

This letter is a matter of public record and is available online at <u>www.PaAuditor.gov</u>. Media questions about the letter can be directed to the Pennsylvania Department of the Auditor General, Office of Communications, 229 Finance Building, Harrisburg, PA 17120; via email to: <u>News@PaAuditor.gov</u>.