# PERFORMANCE AUDIT

# Lower Dauphin School District Dauphin County, Pennsylvania

March 2020



Commonwealth of Pennsylvania Department of the Auditor General

Eugene A. DePasquale • Auditor General



Commonwealth of Pennsylvania Department of the Auditor General Harrisburg, PA 17120-0018 Facebook: Pennsylvania Auditor General Twitter: @PAAuditorGen www.PaAuditor.gov

EUGENE A. DEPASQUALE AUDITOR GENERAL

Dr. Robert Schultz, Superintendent Lower Dauphin School District 291 East Main Street Hummelstown, Pennsylvania 17036 Mr. Eric Samples, Board President Lower Dauphin School District 291 East Main Street Hummelstown, Pennsylvania 17036

Dear Dr. Schultz and Mr. Samples:

We have conducted a performance audit of the Lower Dauphin School District (District) for the period July 1, 2014 through June 30, 2018, except as otherwise indicated in the audit scope, objective, and methodology section of the report. We evaluated the District's performance in the following areas as further described in the appendix of this report:

- Nonresident Student Data
- Administrator Separations
- Bus Driver Requirements

We also evaluated the application of best practices in the area of school safety. Due to the sensitive nature of this issue and the need for the results of this review to be confidential, we did not include the results in this report. However, we communicated the results of our review of school safety to District officials, the Pennsylvania Department of Education, and other appropriate officials as deemed necessary.

The audit was conducted pursuant to Sections 402 and 403 of The Fiscal Code (72 P.S. §§ 402 and 403), and in accordance with the Government Auditing Standards issued by the Comptroller General of the United States. Those standards require that we plan and perform the audit to obtain sufficient, appropriate evidence to provide a reasonable basis for our findings and conclusions based on our audit objectives. We believe that the evidence obtained provides a reasonable basis for our findings and conclusions based on our audit objectives.

Our audit found that the District performed adequately in the bulleted areas listed above.

We appreciate the District's cooperation during the course of the audit.

Sincerely,

Eugn f. O-Paspur

Eugene A. DePasquale Auditor General

March 13, 2020

cc: LOWER DAUPHIN SCHOOL DISTRICT Board of School Directors

# Table of Contents

### Page

Background Information	1
Finding	6
Status of Prior Audit Findings and Observations	7
Appendix A: Audit Scope, Objectives, and Methodology	8
Appendix B: Academic Detail	11
Distribution List	17

### **Background Information**

School Characteristics 2018-19 School Year <sup>A</sup>		
County	Dauphin	
Total Square Miles	96.6	
Number of School Buildings	8в	
<b>Total Teachers</b>	315	
Total Full or Part-Time Support Staff	203	
Total Administrators	23	
Total Enrollment for Most Recent School Year	3,777	
Intermediate Unit Number	15	
District Career and	Dauphin County	
Technical School	Technical School	

A – Source: Information provided by the District administration and is unaudited.

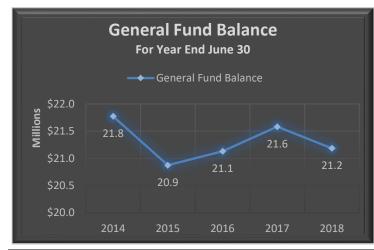
B-Academic data is only presented for seven buildings in the appendix of this report. The Price School, an alternative education school, does not have academic data presented.

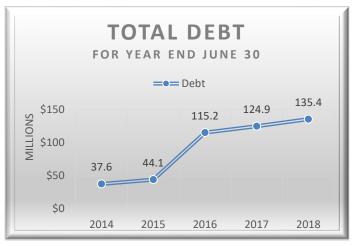
### **Mission Statement**<sup>A</sup>

To engage all students in a customized educational experience that prepares them to be self-sufficient and contributing members of a global community.

### **Financial Information**

The following pages contain financial information about the Lower Dauphin School District (District) obtained from annual financial data reported to the Pennsylvania Department of Education (PDE) and available on PDE's public website. This information was not audited and is presented for **informational purposes only**.

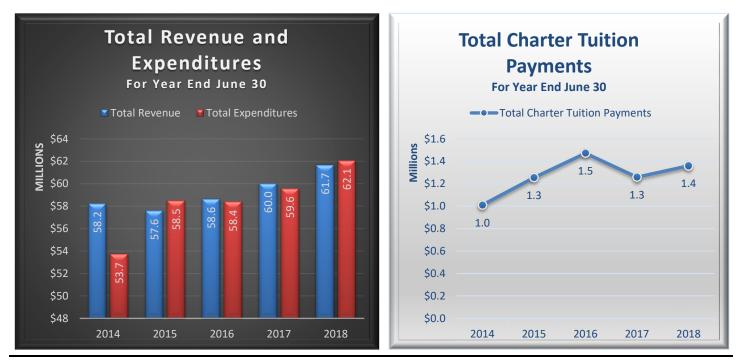


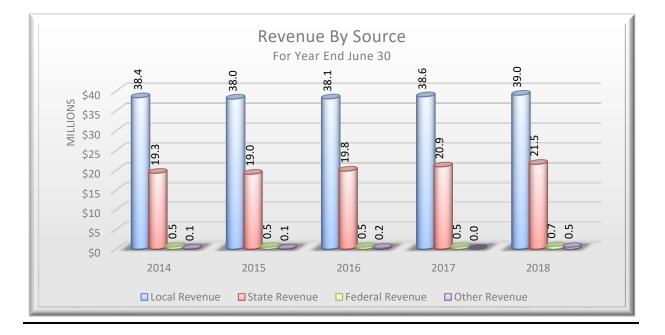


Note: General Fund Balance is comprised of the District's Committed, Assigned and Unassigned Fund Balances.

**Note:** Total Debt is comprised of Short-Term Borrowing, General Obligation Bonds, Authority Building Obligations, Other Long-Term Debt, Other Post-Employment Benefits, Compensated Absences and Net Pension Liability.

### **Financial Information Continued**



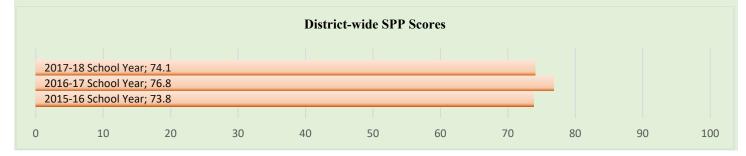


### **Academic Information**

The graphs on the following pages present the District-wide School Performance Profile (SPP) scores, Pennsylvania System of School Assessment (PSSA) scores, Keystone Exam results, and 4-Year Cohort Graduation Rates for the District obtained from PDE's data files for the 2015-16, 2016-17, and 2017-18 school years.<sup>1</sup> The District's individual school building scores are presented in Appendix B. These scores are provided in this audit report for **informational purposes only**, and they were not audited by our Department. Please note that if one of the District's schools did not receive a score in a particular category and year presented below, the school will not be listed in the corresponding graph.<sup>2</sup>

### What is a SPP score?

A SPP score serves as a benchmark for schools to reflect on successes, achievements, and yearly growth. PDE issues a SPP score annually using a 0-100 scale for all school buildings in the Commonwealth, which is calculated based on standardized testing (i.e., PSSA and Keystone exam scores), student improvement, advance course offerings, and attendance and graduation rates. Generally speaking, a SPP score of 70 or above is considered to be a passing rate.<sup>3</sup>



<sup>&</sup>lt;sup>1</sup> PDE is the sole source of academic data presented in this report. All academic data was obtained from PDE's publically available website.

<sup>&</sup>lt;sup>2</sup> PDE's data does not provide any further information regarding the reason a score was not published for a specific school. However, readers can refer to PDE's website for general information regarding the issuance of academic scores.

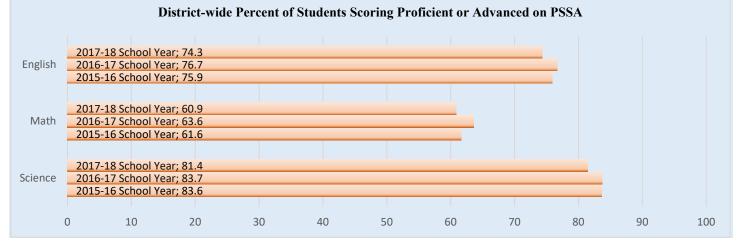
<sup>&</sup>lt;sup>3</sup> PDE started issuing a SPP score for all public school buildings beginning with the 2012-13 school year. For the 2014-15 school year, PDE only issued SPP scores for high schools taking the Keystone Exams as scores for elementary and middle scores were put on hold due to changes with PSSA testing. PDE resumed issuing a SPP score for all schools for the 2015-16 school year.

### **Academic Information Continued**

### What is the PSSA?

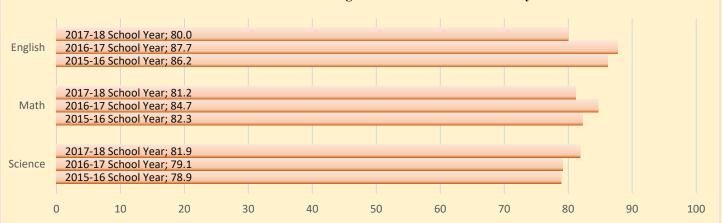
The PSSA is an annual, standardized test given across the Commonwealth to students in grades 3 through 8 in core subject areas, including English, Math and Science. The PSSAs help Pennsylvania meet federal and state requirements and inform instructional practices, as well as provide educators, stakeholders, and policymakers with important information about the state's students and schools.

The 2014-15 school year marked the first year that PSSA testing was aligned to the more rigorous PA Core Standards. The state uses a grading system with scoring ranges that place an individual student's performance into one of four performance levels: Below Basic, Basic, Proficient, and Advanced. The state's goal is for students to score Proficient or Advanced on the exam in each subject area.



### What is the Keystone Exam?

The Keystone Exam measures student proficiency at the end of specific courses, such as Algebra I, Literature, and Biology. The Keystone Exam was intended to be a graduation requirement starting with the class of 2017, but that requirement has been put on hold until the 2020-21 school year.<sup>4</sup> In the meantime, the exam is still given as a standardized assessment and results are included in the calculation of SPP scores. The Keystone Exam is scored using the same four performance levels as the PSSAs, and the goal is to score Proficient or Advanced for each course requiring the test.



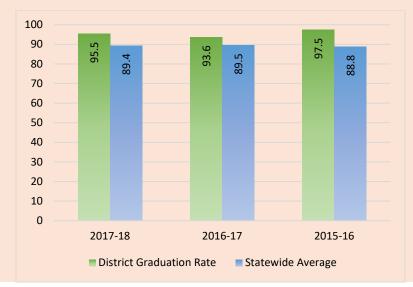
District-wide Percent of Students Scoring Proficient or Advanced on Keystone Exams

<sup>&</sup>lt;sup>4</sup> Act 158 of 2018, effective October 24, 2018, amended the Public School Code to further delay the use of Keystone Exams as a graduation requirement for an additional year until the 2021-22 school year. *See* 24 P.S. § 1-121(b)(1).

### **Academic Information Continued**

### What is a 4-Year Cohort Graduation Rate?

PDE collects enrollment and graduate data for all Pennsylvania public schools, which is used to calculate graduation rates. Cohort graduation rates are a calculation of the percentage of students who have graduated with a regular high school diploma within a designated number of years since the student first entered high school. The rate is determined for a cohort of students who have all entered high school for the first time during the same school year. Data specific to the 4-year cohort graduation rate is presented in the graph below.<sup>5</sup>



<sup>&</sup>lt;sup>5</sup> PDE also calculates 5-year and 6-year cohort graduation rates. Please visit PDE's website for additional information: <u>http://www.education.pa.gov/Data-and-Statistics/Pages/Cohort-Graduation-Rate-.aspx.</u>

For the audited period, our audit of the Lower Dauphin School District resulted in no findings.

# **Status of Prior Audit Findings and Observations**

ur prior audit of the Lower Dauphin School District resulted in no findings or observations.

## Appendix A: Audit Scope, Objectives, and Methodology

School performance audits allow the Pennsylvania Department of the Auditor General to determine whether state funds, including school subsidies, are being used according to the purposes and guidelines that govern the use of those funds. Additionally, our audits examine the appropriateness of certain administrative and operational practices at each local education agency (LEA). The results of these audits are shared with LEA management, the Governor, the Pennsylvania Department of Education (PDE), and other concerned entities.

Our audit, conducted under authority of Sections 402 and 403 of The Fiscal Code,<sup>6</sup> is not a substitute for the local annual financial audit required by the Public School Code of 1949, as amended. We conducted our audit in accordance with *Government Auditing Standards* issued by the Comptroller General of the United States. Those standards require that we plan and perform the audit to obtain sufficient, appropriate evidence to provide a reasonable basis for our findings and conclusions based on our audit objectives. We believe that the evidence obtained provides a reasonable basis for our findings and conclusions based on our audit.

### Scope

Overall, our audit covered the period July 1, 2014 through June 30, 2018. In addition, the scope of each individual audit objective is detailed on the next page.

The Lower Dauphin School District's (District) management is responsible for establishing and maintaining effective internal controls to provide reasonable assurance that the District is in compliance with certain relevant state laws, regulations, contracts, and administrative procedures (relevant requirements).<sup>7</sup> In conducting our audit, we obtained an understanding of the District's internal controls, including any information technology controls, if applicable, that we considered to be significant within the context of our audit objectives. We assessed whether those controls were properly designed and implemented. Any deficiencies in internal controls that were identified during the conduct of our audit and determined to be significant within the context of our audit objectives are included in this report.

<sup>&</sup>lt;sup>6</sup> 72 P.S. §§ 402 and 403.

<sup>&</sup>lt;sup>7</sup> Internal controls are processes designed by management to provide reasonable assurance of achieving objectives in areas such as: effectiveness and efficiency of operations; relevance and reliability of operational and financial information; and compliance with certain relevant state laws, regulations, contracts, and administrative procedures.

### **Objectives/Methodology**

In order to properly plan our audit and to guide us in selecting objectives, we reviewed pertinent laws and regulations, board meeting minutes, annual financial reports, annual budgets, new or amended policies and procedures, and the independent audit report of the District's basic financial statements for the fiscal years July 1, 2014 through June 30, 2018. We also determined if the District had key personnel or software vendor changes since the prior audit.

Performance audits draw conclusions based on an evaluation of sufficient, appropriate evidence. Evidence is measured against criteria, such as laws, regulations, third-party studies, and best business practices. Our audit focused on the District's efficiency and effectiveness in the following areas:

- Nonresident Student Data
- Administrator Separations
- Bus Driver Requirements
- School Safety

As we conducted our audit procedures, we sought to determine answers to the following questions, which served as our audit objectives:

- Did the District accurately report nonresident students to PDE? Did the District receive the correct reimbursement for these nonresident students?<sup>8</sup>
  - ✓ To address this objective, we reviewed both foster students placed in private homes reported to PDE by the District for the 2017-18 school year. We also reviewed the 11 students reported by the District to PDE for the 2016-17 school year. We obtained documentation to verify that the custodial parents or guardians were not residents of the District and the foster parents received a stipend for caring for the student. The student listings were compared to the total days reported on the Instructional Time and Membership Reports and the Summary of Child Accounting Reports to ensure that the District received the correct reimbursement for these nonresident students. Our review of this objective did not disclose any reportable conditions.
- Did the District ensure that all individually contracted employees who separated employment from the District were compensated in accordance with their contract? Also, did the District comply with the Public School Code<sup>9</sup> and the Public School Employees' Retirement System (PSERS) guidelines when calculating and disbursing final salaries and leave payouts for these contracted employees?
  - ✓ To address this objective, we reviewed the contracts, board meeting minutes, board policies, and payroll and leave records for both individually contracted administrators who separated employment with the District during the period July 1, 2014 through October 3, 2019. We reviewed the final payouts to determine that they were calculated correctly. We verified that leave payouts were not reported as eligible wages to PSERS. We verified the reason for the separation was made public through the board meeting minutes<sup>10</sup> and that a board vote was

<sup>&</sup>lt;sup>8</sup> See 24 P.S. §§ 13-1301, 13-1302, 13-1305, 13-1306; 22 Pa. Code Chapter 11.

<sup>&</sup>lt;sup>9</sup> 24 P.S. § 10-1073(e) (2) (v).

<sup>&</sup>lt;sup>10</sup> Required for all superintendent and assistant superintendent contracts signed or renewed from the date of September 12, 2012, forward.

conducted according to Section 508 of the Public School Code. Our review of this objective did not disclose any reportable issues.

- Did the District ensure that bus drivers transporting District students had the required driver's license, physical exam, training, background checks, and clearances<sup>11</sup> as outlined in applicable laws?<sup>12</sup>
  - ✓ To address this objective, we randomly selected 10 of the 71 bus drivers transporting District students as of November 1, 2019.<sup>13</sup> We also selected 2 additional drivers for a total of 12 drivers. We selected the additional two drivers because we considered them to have a higher risk on non-compliance with bus driver requirements due to the fact that we identified them as drivers transporting District students who were not on the drivers' list provided by the District.<sup>14</sup> We reviewed documentation to ensure the District complied with the requirements for bus drivers. Our review of this objective did not disclose any reportable issues.
- > Did the District take actions to ensure it provided a safe school environment?<sup>15</sup>
  - ✓ To address this objective, we reviewed a variety of documentation including, but not limited to, safety plans, training schedules, anti-bullying policies, after action reports, and fire drill reports. In addition, we conducted on-site reviews at three out of the District's eight school buildings<sup>16</sup> (one from each education level) to assess whether the District had implemented basic safety practices.<sup>17</sup> We performed on-site review at the District's one high school, one middle school, and randomly selected one of the District's five elementary schools.<sup>18</sup> The results of our review of school safety are shared with District officials, PDE, and other appropriate agencies deemed necessary.

<sup>&</sup>lt;sup>11</sup> Auditors reviewed the required state, federal and child abuse background clearances that the District obtained from the most reliable sources available, including the FBI, the Pennsylvania State Police and the Department of Human Services. However, due to the sensitive and confidential nature of this information, we were unable to assess the reliability or completeness of these third-party databases.

<sup>&</sup>lt;sup>12</sup> 24 P.S. § 1-111, 23 Pa.C.S. § 6344(a.1), 24 P.S. § 2070.1a *et seq.*, 75 Pa.C.S. §§ 1508.1 and 1509, and 22 *Pa. Code Chapter 8*. <sup>13</sup> While representative selection is a required factor of audit sampling methodologies, audit sampling methodology was not applied to achieve this test objective; accordingly, the results of this audit procedure are not, and should not be, projected to the entire population.

<sup>&</sup>lt;sup>14</sup> These drivers were selected due to a higher risk of non-compliance. Therefore, the selection is not representative of the population of bus drivers, and the results should not be projected to that population.

<sup>&</sup>lt;sup>15</sup> 24 P.S. § 13-1301-A et seq.

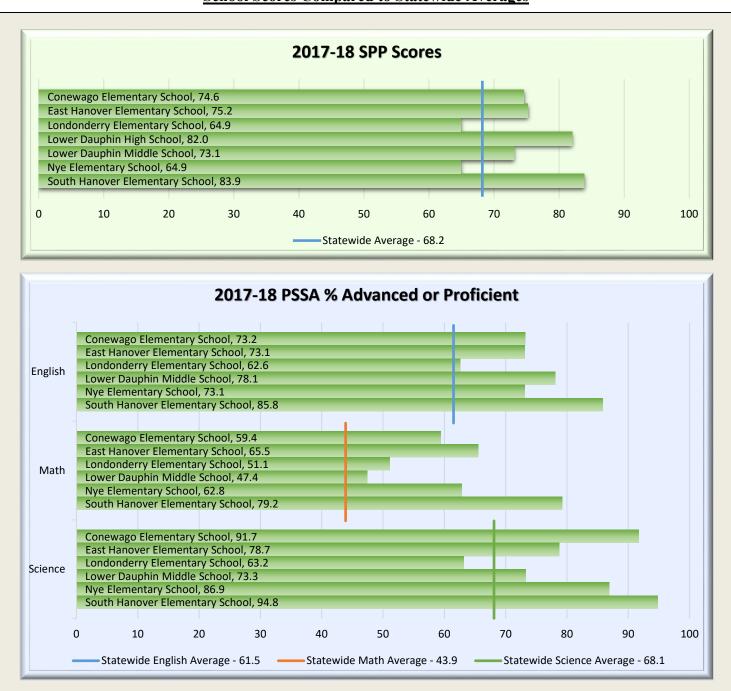
<sup>&</sup>lt;sup>16</sup> The District's eighth school building is an alternative education school.

<sup>&</sup>lt;sup>17</sup> Basic safety practices evaluated were building security, bullying prevention, visitor procedures, risk and vulnerability assessments, and preparedness.

<sup>&</sup>lt;sup>18</sup> While representative selection is a required factor of audit sampling methodologies, audit sampling methodology was not applied to achieve this test objective; accordingly, the results of this audit procedure are not, and should not be, projected to the entire population.

### **Appendix B: Academic Detail**

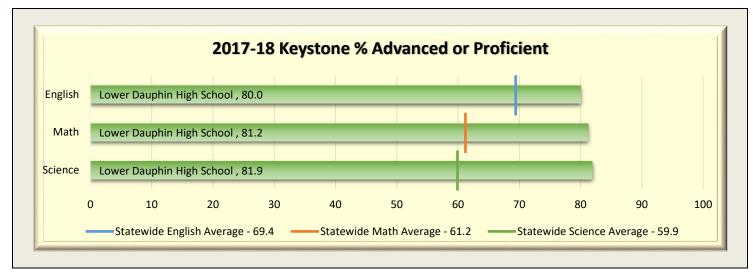
Benchmarks noted in the following graphs represent the statewide average of all public school buildings in the Commonwealth that received a score in the category and year noted.<sup>19</sup>



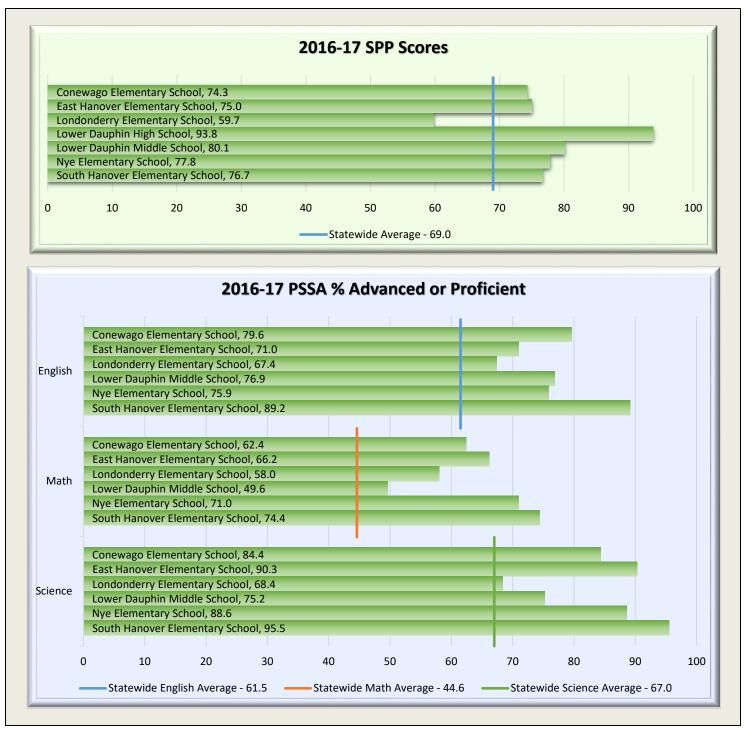
**<sup>&</sup>lt;u>2017-18 Academic Data</u>** School Scores Compared to Statewide Averages

<sup>&</sup>lt;sup>19</sup> Statewide averages were calculated by our Department based on individual school building scores for all public schools in the Commonwealth, including district schools, charters schools, and cyber charter schools.

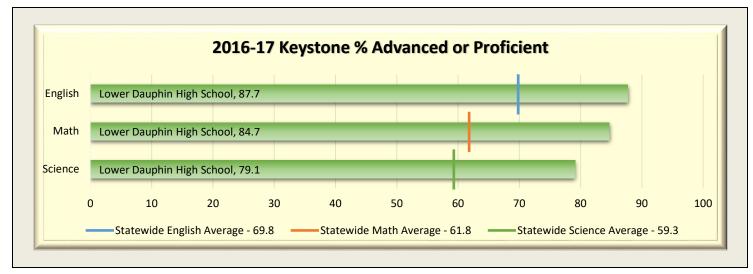
**<u>2017-18 Academic Data</u>** School Scores Compared to Statewide Averages (continued)



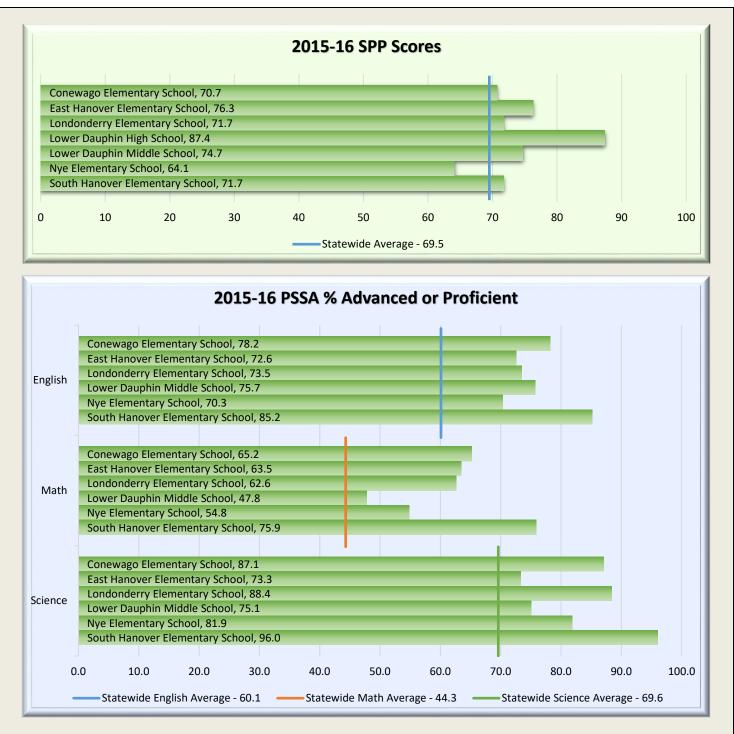
2016-17 Academic Data School Scores Compared to Statewide Averages



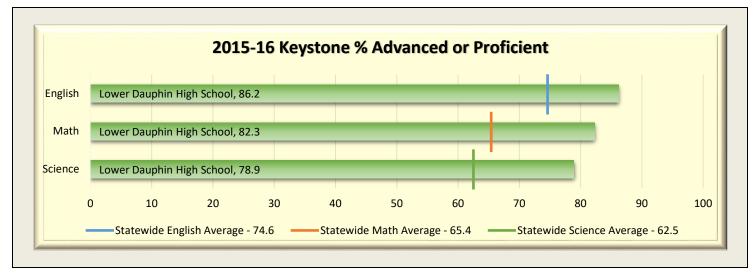
2016-17 Academic Data School Scores Compared to Statewide Averages (continued)



### <u>2015-16 Academic Data</u> <u>School Scores Compared to Statewide Averages</u>



2015-16 Academic Data School Scores Compared to Statewide Averages (continued)



## **Distribution List**

This report was initially distributed to the Superintendent of the District, the Board of School Directors, and the following stakeholders:

### The Honorable Tom W. Wolf

Governor Commonwealth of Pennsylvania Harrisburg, PA 17120

### The Honorable Pedro A. Rivera

Secretary of Education 1010 Harristown Building #2 333 Market Street Harrisburg, PA 17126

### The Honorable Joe Torsella

State Treasurer Room 129 - Finance Building Harrisburg, PA 17120

### Mrs. Danielle Mariano

Director Bureau of Budget and Fiscal Management Pennsylvania Department of Education 4th Floor, 333 Market Street Harrisburg, PA 17126

### Dr. David Wazeter

Research Manager Pennsylvania State Education Association 400 North Third Street - Box 1724 Harrisburg, PA 17105

### Mr. Nathan Mains

Executive Director Pennsylvania School Boards Association 400 Bent Creek Boulevard Mechanicsburg, PA 17050

This report is a matter of public record and is available online at <u>www.PaAuditor.gov</u>. Media questions about the report can be directed to the Pennsylvania Department of the Auditor General, Office of Communications, 229 Finance Building, Harrisburg, PA 17120; via email to: <u>News@PaAuditor.gov</u>.